

Gulfport Color Guard Regional

Site: Gulfport High School 100 Perry Street Gulfport, MS 39507

Dimensions: 106' x 70'

Front Side Bleacher Rows: 23 Seating Capacity: appx 1200

Approximate Ceiling Height: appx 35 ft

There are no stairs to contend with in the competition area.

There are raised basketball goals and a scoreboard above the competition floor.

Color guards enter the competition area directly from the outdoors.

There is electrical power available at the front and back sideline.

Color guards do exit the competition area directly to the outdoors.

The cafeteria will be utilized for prop storage prior to the competition.

There will be a black vinyl tarp measuring appx 60'x120' covering the entire wooden performance gym floor.

In case of inclement weather, there will be an indoor space available for floor refolding during breaks.

The distance from body to equipment warm up is approximately 1 minute.

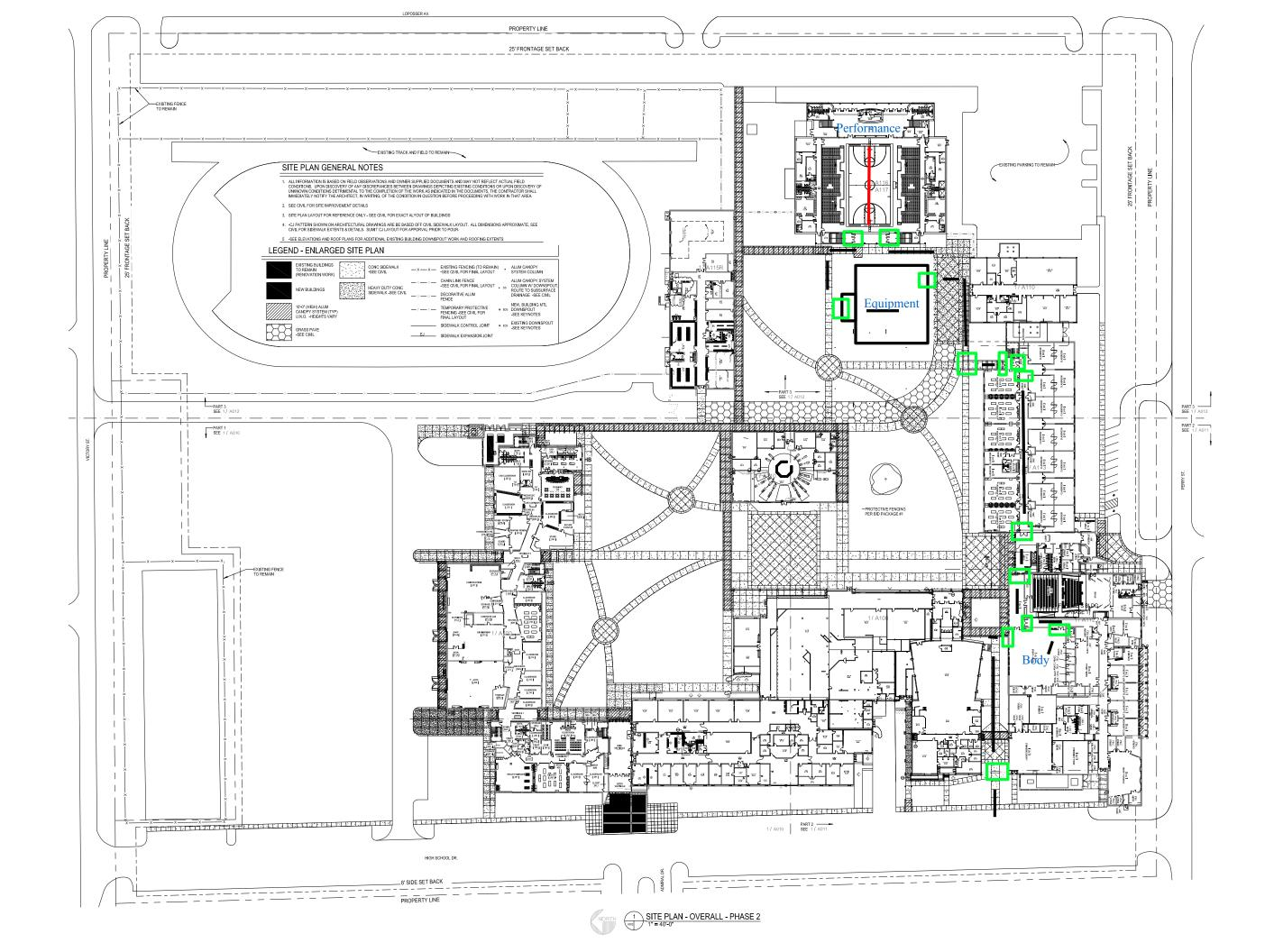
The distance from equipment warm up to the performance gym is less than 1 minute.


Body Warm Up

Band Room Dimensions: appx 67 ft. x 67 ft. There are no obstructions in the area. Music may be used in body warm up at moderate levels.

Equipment Warm Up

Auxiliary Gym Dimensions: 97 ft. X 63 ft. Approximate Ceiling Height: 30 ft. There are basketball goals and a divider curtain hanging from the ceiling in the area. Music may be used in equipment warm up at moderate levels.















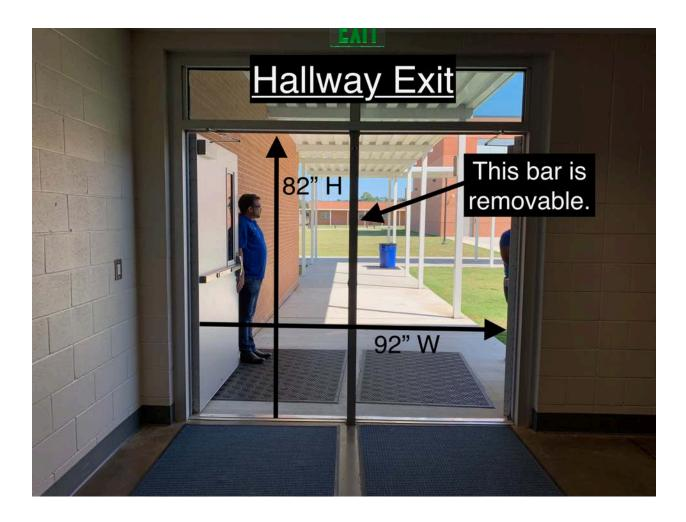




<u>Hallway 2 - Doorway 3</u>
















Performance Entrance and Exit tight turn

width is 72" and the length is 156" from outside corner and 97" from inside corner.

