

Corning Color Guard Regional

Site:

Corning-Painted Post High School 201 Cantigney Street Corning, NY 14830

Dimensions: 100' x 70'

Front Side Bleacher Rows: 14 Seating Capacity: appx 1900

Approximate Ceiling Height: appx 30 ft

There are no stairs to contend with in the competition area. There are stairs within the flow of the contest.

There are no permanent structures above the competition floor.

Color guards do not enter the competition area directly from the outdoors.

There is electrical power available at the front and back sideline.

Color guards do not exit the competition area directly to the outdoors.

Several hallways near the competition gym will be utilized for prop storage prior to the competition.

There will be a vinyl tarp covering the entire wooden performance gym floor.

There is NO indoor space available for floor refolding. In case of inclement weather, an indoor area will be made available to the groups.

There are separate areas for body and equipment.

The distance from body to equipment is approximately 2 minutes.

The equipment warm up gym is next door to the competition gym.

Body Warm Up


Wrestling Room - located on the second floor of the building. Dimensions: 78ft. X 38ft. There are no obstructions in the area. Music may be used in body warm up at moderate levels to be determined by the contest administrator.

Equipment Warm Up

Auxiliary Gym Dimensions: 103ft. X 50ft. Approximate Ceiling Height: 30 ft. There are no obstructions in the area. Music may not be used in equipment warm up as sound may be heard in the competition area.




Prop Entrance	Door	Door 27	Width - 6'7.5"	Height - 6'7"
---------------	------	---------	----------------	---------------




		Prop Storage Door	Straight from Door 27	Width	6"8'	Height	6'9.5"	
--	--	-------------------	-----------------------	-------	------	--------	--------	--



Prop Storage/Transit	Between Prop Entrance and Perf				
Hallway Door	Gym	Width	6'6.5"	Height	6'8"




Prop					
Storage/Transit	Between Prop Entrance and				
Hallway	Perf Gym	Width	9'11"	Height	plenty



End of Prop Storage	Between Prop Entrance and				
Door	Perf Gym	Width	6'5.75"	Height	6'10"




Prop Que/Transit	Perpendicular to Prop Hall and at				
Hallway	the end	Width	11'1.5"	Height	plenty



Prop Entry to the					
Gym Door	Prop Que -> Gym	Width	6'6.5"	Height	6'5"



Performer Exit Door to Prop Que/Prop Storage Hall	Width	6'7"	Height	6'5"	
---------------------------------------------------	-------	------	--------	------	--




	Entering Different Area past				
Prop Exit Door	Prop Entrance/Storage	Width	6'5	Height	6'8.5"



Prop Exit Hallway to Reload/Exit Areas	Width	6'9.5"	Height	7'2"	
----------------------------------------	-------	--------	--------	------	--




Door to Reload/Exit	Width	6'7"	Height	6'6.5"
---------------------	-------	------	--------	--------



Prop Exit 1	Door #30	Width	5'3"	Height	6'9"
-------------	----------	-------	------	--------	------



Prop Exit 2	Loading Dock	Width 8'	Height 9;8"
-------------	--------------	----------	-------------



Prop Exit 3 Custodial Garage Door Width 7'6" Height 8'3"
